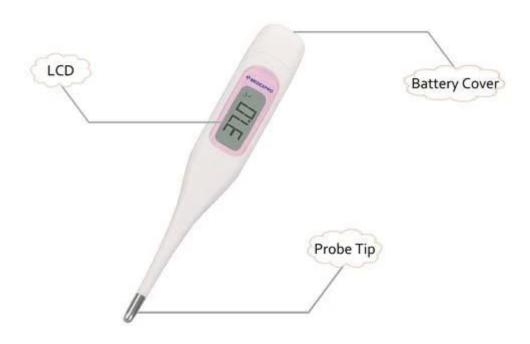
Medexpro <u>Thermometers</u> offer safe and reliable temperature readings. An audible beep signals the completed measuring process once peak temperatures are reached. An automatic fever alarm sounds when temperature reaches 37.8°C[100°F[] or higher. The last measured reading is automatically stored in memory, allowing users to easily track their temperature levels. The practical automatic shut-off feature helps prolong battery life. Accurately take your child's temperature. This digital thermometer allows you to easily get results in 30 seconds.

Product Contents: 1 Thermometer 1 Owner's manual 1 BBT Cover 1 Storage case 1 Giftbox 5 probe covers



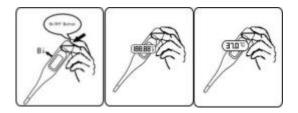
Product Specification

Product Name: <u>Digital Thermometer</u> JT002BT Power Supply: 1.5 DC, 1LR41 Button Battery. Power Consumption: 0.1MW Battery Life: About 1100 readings (If used for 10 minutes per day) Sensing Unit: Thermistor Measurement Method: Actual measurement Temperature Display: 3-digit, +°C(°F)display in 0.1 degree increments Measurement Accuracy: ±0.05°C(32°C-43°C) ±0.1°F(89.60°F-109.40°F) Measurement Time: 2m Measurement Range: 32°C to 43°C(89.6°F to 109.40°F) Usage Environment: Surrounding temperature: +10°C to +40°C(50°F to 104°F) Storage Environment: -20°C to +60°C(-4°F to 140°F) Temp and Humidity: Relative humidity 30-95%RH Weight: Approx. 15g(battery included) Dimensions:20mm(W)*130mm(I)*13mm(d) Accessories: Test battery(Alkaline-Magnesium Button Battery LR4), Storage case, User manual. Packing: 80pcs/CTN CTN Size:331mm*305mm*260mm

User Instructions:

Step1. Press the On/Off Button next to LCD display. A tone will sound as the screen shows , followed by last memory temperature.

After showing the self-test temperature, the thermometer is now in the testing mode. *Note: If the measured temperature is less than 32°C or 90°F, the LCD will display Lo, if the measured temperature is higher than 42.9°Cor 109.9°F, the LCD will display Hi.




Step2. Position thermometer in desired location (mouth)

a) Oral Use: Place thermometer under tongue as indicated by " $\sqrt{}$ " position. Close your mouth and breathe evenly through the nose to prevent the measurement from being influenced by inhaled/exhaled air. Normal temperature between 35.7°C and 37.3°C (96.3°Fan

Step3.

The degree sign flashes throughout the testing process. When flashing stops an alarm will beep for approximately 10 seconds. The measured reading will appear on the LCD simultaneously. The minimum measurement time until the signaling tone (beep) must be maintained without exception. The measurement continues even after the buzzer notification. The displayed temperature will not change when thermometer is removed from its testing position.



Step4.

To prolong battery life, press the On/Off Button to turn unit off after testing is complete. If no action is taken, the unit will automatically shut off after around10 minutes. Store the thermometer in its protective case.

